## **How Do You Download the App?**

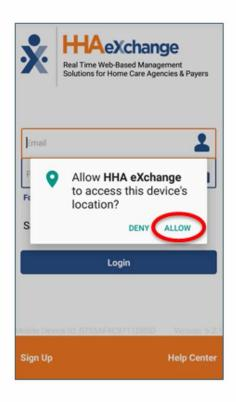


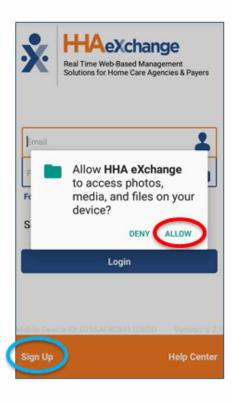


- Go to the Apple App Store or Google Play Store
- Search for HHAeXchange
- Select the App and select the INSTALL button



## **How Do You Download the App?**





- Select "Allow" to allow access to Device Location
- Select "Allow" to allow access to Notes files
- · Click Sign Up to continue



## **How Do You Sign Up?**

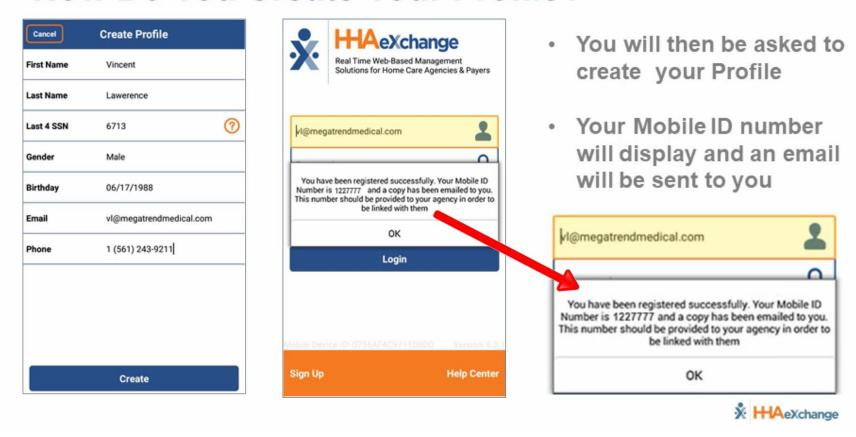




- · Enter Your Email
- · Create a Password
- Confirm Password
- · Click "Done"
- Click "Sign Up"



## **How Do You Create Your Profile?**



Please call the office with your Mobile ID number to continue.